# **HORIZONTAL BOTTLE COOLERS**

EBC - Series • EBC37 • EBC50 • EBC65 • EBC80 • EBC95





▲ EBC37



▲ EBC50



▲ EBC65



#### ▲ EBC80

### **Cabinet Construction**

Heavy duty stainless steel countertop, rail and lids, with textured and laminated black vinyl exterior. Galvanized steel interior. 1 3/4" thick high density foamed-in-place polyurethane insulation. Built-in caster thread receptacles for all units.

# **Refrigeration System**

- · Side mounted condensing unit
- Oversized condenser and evaporator coils quickly achieve and maintain desired temperature
- Forced-air cooling with multiple evaporator fan motors provide balanced airflow throughout cabinet to ensure faster temperature drop
- $\cdot$  Removable side panel and slide-out condensing unit for convenient repair and maintenance
- · Environmentally friendly CFC free R-134A refrigerant
- $\cdot$  Air defrost controlled by electrical timer
- $\cdot$  Copper tube and aluminum fin evaporator with anti-corrosive coating
- Energy efficient condensate drain pan assembly heated by high side copper tube
- · Pre-wired and ready to plug, 115V/60Hz/1Ph, NEMA 5-15P

# Lighting

 Shielded vertical LED interior lighting with on/off switch for energy efficiency, minimal heat generation and enhanced illumination (available from 2017 models)



▲ EBC95

### Lids & Locks, Openers

- $\cdot$  Heavy duty stainless steel, easy glide and removable lids
- · 3/4" thick lids, foamed-in-place polyurethane insulation
- · Ratchet lock to secure lids (standard)
- · Removable bottle cap opener and cap catcher

#### Shelving

- $\cdot$  Epoxy coated floor wire shelves for cold air circulation
- · Adjustable epoxy coated wire bin dividers

### **Temperature Control**

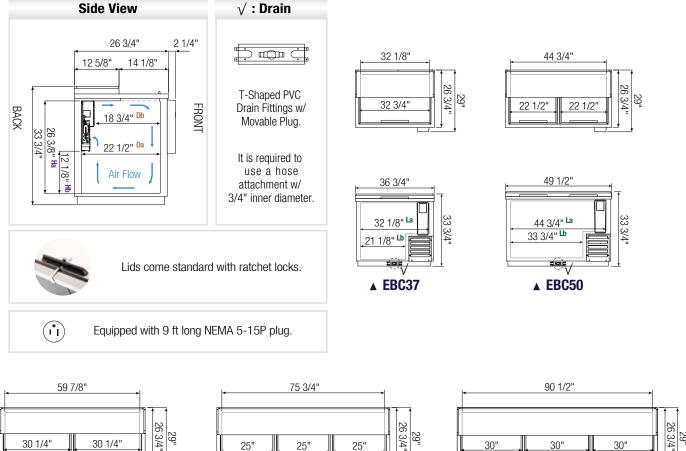
- · Factory preset temperature, 35°F
- · Temperature setting range from 32°F to 42°F
- · Easy to set analog thermostat

### Option

 $\cdot$  2 1/2" and 4" diameter casters (3 1/2" and 5" overall height)

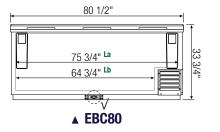


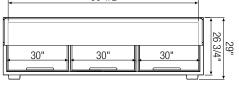
## **Dimensions**

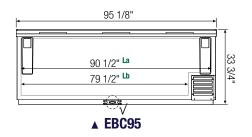












Model	Ref/ Frz/ Dual	Capacity (Cu.Ft.)	# of Lids	HP	Refrigerant	# of Bin Dividers	Capacity 12 oz. 12 oz.		# of Shelves	Power (V-Hz-Ph)	Amps	Crated Weight	Exterior Dimensions (Inches)		
								Bottles	JIEWES	(v-112-111)		(LBŠ)	L	D <sup>*</sup>	Н
EBC37	Ref	11.03	1	1/4+	R-134A	2	348	264	1	115-60-1	4.20	204	36 3/4	26 3/4	33 3/4
EBC50	Ref	15.37	2	1/4+	R-134A	3	576	396	2	115-60-1	4.20	245	49 1/2	26 3/4	33 3/4
EBC65	Ref	20.56	2	1/4+	R-134A	4	780	528	2	115-60-1	4.20	286	64 5/8	26 3/4	33 3/4
EBC80	Ref	26.01	3	1/3	R-134A	5	1,008	720	3	115-60-1	5.30	348	80 1/2	26 3/4	33 3/4
EBC95	Ref	31.08	3	1/3	R-134A	6	1,320	900	3	115-60-1	5.30	428	95 1/8	26 3/4	33 3/4

\* : Depth does not include bottle cap opener with integrated cap receptacle.

La, Lb : Interior Length Da, Db : Interior Depth Ha, Hb : Interior Height

Specifications subject to change without notice.

Product dimensions are for general purposes and not absolute value. Product capacity(▶) is calculated based on standard industry figures. Slight variations may exist. If dimensions and capacity are critical, please contact Everest Refrigeration.

Ref = Refrigerator



121