



APPLICATION GUIDE

This publication is intended to serve as a guideline for the use of the Macurco products. It is not to be considered all-inclusive, nor is it intended to replace the policy and procedures for any facility. If there are any doubts about the applicability of the equipment to your situation, consult an industrial hygienist or call Macurco Technical Service at 1-877-367-7891

TABLE OF CONTENTS

Gas Detection 101
Parking Garage & Car Dealerships / Maintenance Bays
Ambulance & Firetruck Bays / Loading Docks
Beverage Dispensing / Breweries & Wineries
Restaurants / Boiler & Mechanical Rooms
General Warehouse & Forklifts / Battery Charging & Data Centers
Grow Facilities / Ice Rinks9
Cryosauna & Labs / Landfills10
Control Panel / Commercial Series Product Overview11-12
Types of Systems
Common Accessories / Maintenance15

. 8

GAS DETECTION 101

THREE TYPICAL GAS HAZARDS TO BE AWARE OF



- Having the right combination of an ignition source, oxygen, and fuel in a gas or vapor form provides for the necessary means to create a fire or explosion
- The minimum concentration of combustible gas or vapor necessary to support its combustion in air is defined as the Lower Explosive Limit (LEL). Below this level, the gas mixture is too "lean" to burn
- The maximum concentration of a gas or vapor that will burn in the air is defined as the Upper Explosive Limit (UEL). Above this level, the mixture is too "rich" to burn
- The range between the LEL and UEL is known as the flammable range for that gas or vapor
- Gases such as Methane, Hydrogen, Propane

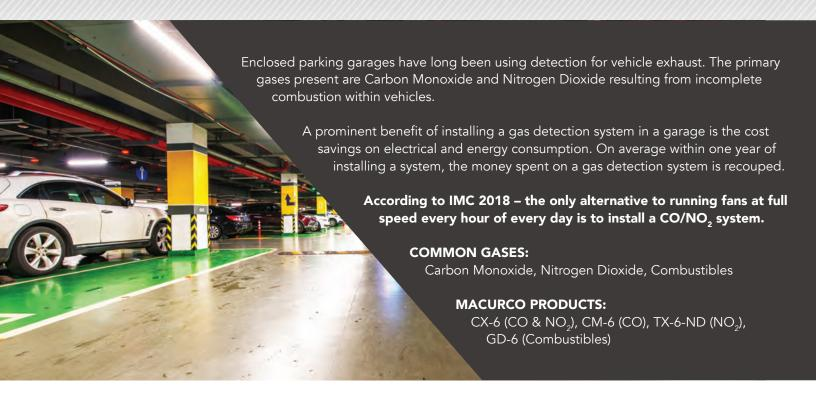


- Some gases are poisonous and are dangerous to life at very low levels. Some toxic gases have distinct odors (H₂S, NH₃) and others have no odors at all (CO)
- Very low levels inhaled, ingested, or absorbed through the skin pose adverse effects from exposure
- Gases such as Carbon Monoxide, Nitrogen Dioxide, Ammonia, Hydrogen Sulfide



- Where Oxygen levels are too rich, environments have the potential to become an explosive environment
- Where Oxygen levels are too low, people within the environment can succumb to asphyxiation
- Gases such as Oxygen, Carbon Dioxide, Nitrogen, Helium, Argon

PARKING GARAGES



CAR DEALERSHIPS / MAINTENANCE BAYS



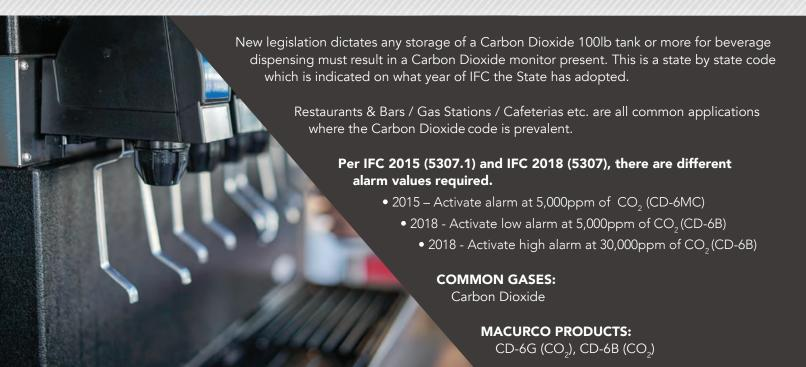
AMBULANCE / FIRETRUCK BAYS



LOADING DOCKS



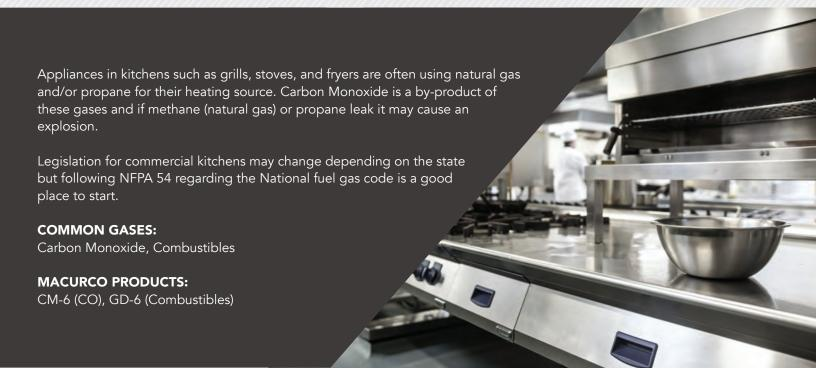
BEVERAGE DISPENSING



BREWERIES / WINERIES



RESTAURANTS / COMMERCIAL KITCHENS



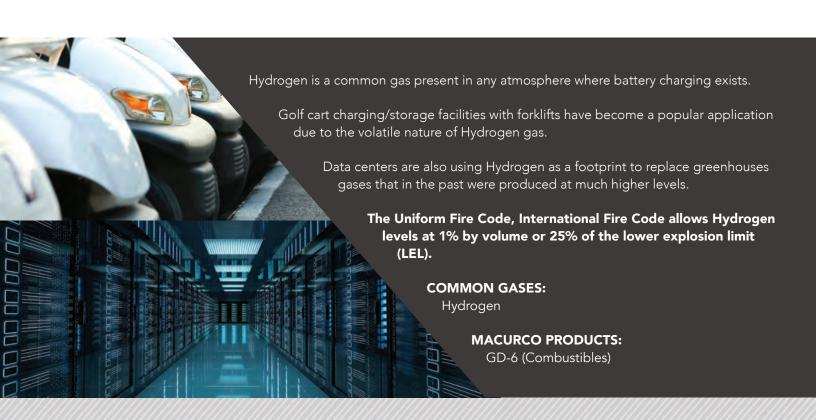
BOILER / MECHANICAL ROOMS



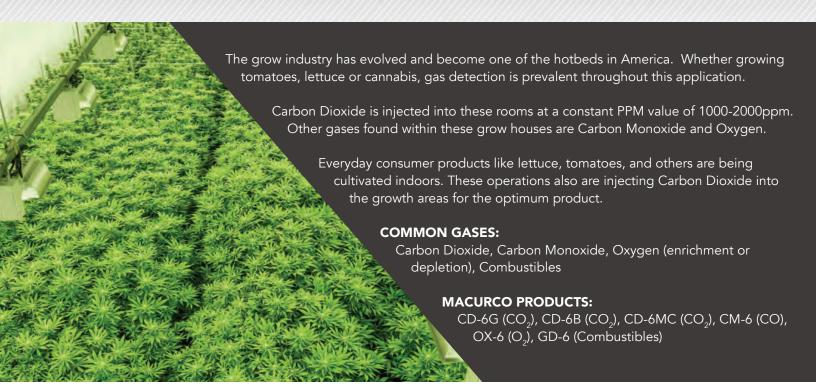
GENERAL WAREHOUSE / FORKLIFTS



BATTERY CHARGING / DATA CENTERS



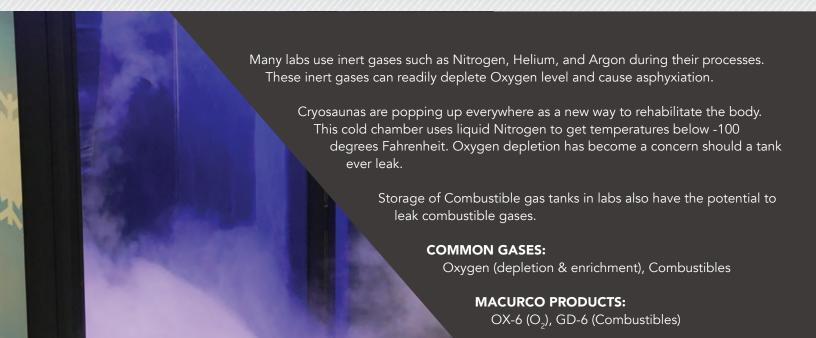
GROW / EXTRACTION FACILITIES



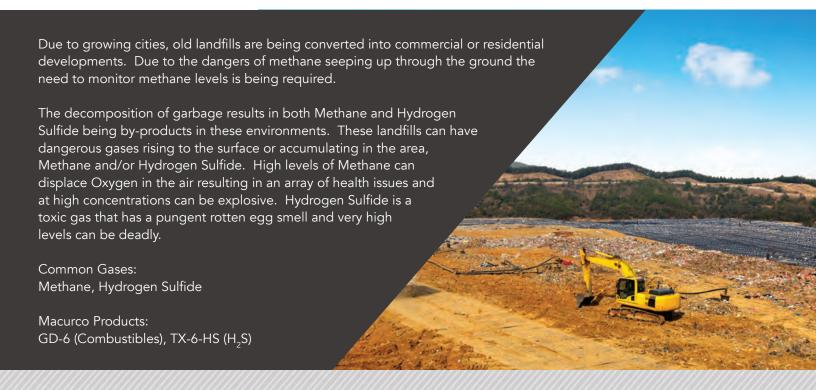
ICE RINKS



CRYOSAUNA / LABS



LANDFILLS



MACURCO CONTROL PANEL OVERVIEW

DVP FAMILY DVP-120 (Analog), DVP-120M (Digital), DVP-120B/120C (Digital w/ BACnet Output), DVP-1200 (Digital, BACnet IP, 4-20 mA Outputs)



Key Features:

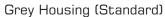
- 12 analog (4-20mA) sensor connections
- DVP-120M: 87 digital sensor connections (RS-485) + 12 analog (4-20mA) sensor connections
- Three 10A SPDT fan/alarm relays
- Two 24VDC drivers for horn/strobe
- Compatible with Macurco 6-Series
- Auto recognizes Macurco detectors
- Settings are customizable, default is per OSHA
- DVP-120B: BACnet MSTP output
- DVP-120C: Title 24 compliant (CO & NO₂ only)
- DVP-1200: BACnet IP, 4-20 mA outputs

DVP-120 CONTROL PANEL OUTPUT OPTIONS

	DVP-120	DVP-120M	DVP-120B	DVP-120C	DVP-1200
Analog Connections	12	12	0	0	0
Digital Connections	0	87	99	99	192
10 AMP Relays	3	3	3	3	8*
24VDC Output	2	2	2	2	4
BacNET	N/A	N/A	/	~	'
Title 24	N/A	N/A	N/A	/	~

MACURCO COMMERCIAL PRODUCT OVERVIEW







White Housing (Optional)

Key Features:

- Easy installation to 4x4 electrical boxes via mud plate
- User-selectable settings (Default to industry standards) via two-button interface
- 5 A SPDT fan relay, 0.5A alarm relay to control fans, valves, louvers, horn, and strobes
- 4-20mA output to control VFD's and send to BMS
- LED display to easily show gas concentrations
- Field calibration kits available


6-SERIES DETECTOR OUTPUT OPTIONS

	CX-6 (CO&NO ₂)	CM-6 (CO)	GD-6 (LEL)	TX-6-ND (NO ₂)	TX-6-HS (H ₂ S)	TX-6-AM (NH ₃)	OX-6 (O ₂)	RD-6	CD-6MC (CO ₂)	CD-6G (CO ₂)
Display	LED (On/OFF)	LED (On/OFF)	LED (On/OFF)	LED (On/OFF)	LED (On/OFF)	LED (On/OFF)	LED (On/OFF)	N/A	LED (On/OFF)	LED (On/OFF)
Range	0-200 PPM CO ₂	0-200 PPM	0-50% LEL	0-20 PPM	0-50 PPM	0-100 PPM	0-25%V/V	0-1,000 PPM	0-5,000 PPM	0-5% V/V 0-50,000 PPM
Low Level	5 AMP	5 AMP	5 AMP	5 AMP	5 AMP	5 AMP	5 AMP	5 AMP	5 AMP	5 AMP
High Level	1/2 AMP	1/2 AMP	1/2 AMP	1/2 AMP	1/2 AMP	1/2 AMP	1/2 AMP	1/2 AMP	1/2 AMP	1/2 AMP
Buzzer	~	~	~	~	~	~	~	~	~	~
Expected ensor Life	2-3 Years	10 Years	5 Years	2 Years	2 Years	2 Years	2 Years	7 Years	15 Years	15 Years
Coverage	Up to 7,500 sq. ft.	Up to 7,500 sq. ft.	Up to 1,257 sq. ft.	Up to 7,500 sq. ft.	Up to 1,257 sq. ft.	Up to 1,257 sq. ft.	Up to 1,257 sq. ft.	Up to 1,257 sq. ft.	Up to 5,000 sq. ft.	Up to 5,000 sq. ft.
4-20mA	Scaling / Peak	On/Off	On/Off	On/Off	On/Off	On/Off	On/Off	On/Off	On/Off	On/Off

TYPES OF SYSTEMS

STAND-ALONE DETECTORS

Dry contact relays or 4-20mA outputs to control fans, louvers, valves, horn and strobes, etc.



- The 6 and 12 series gas detectors can be used as a stand-alone setup
- This family of detectors is offered in low voltage or line voltage and can tie directly into many different pieces of equipment using one of the two dry contact relays or the 4-20mA output
- Customizable settings are done from each detector

×2 x12 • The DVP-1 via a 4-wire

4 conductor homerun2 for power, 2 for signal


DETECTION AND VENTILATION CONTROL PANEL (DVP-120)

- The DVP-120 has the capacity to handle up to 12 of the 6 series detectors via a 4-wire homerun from each detector
- The DVP-120 has three 10 amp form relays along with two 24VDC outputs
- Any combination of gases within the 6-series will work with the DVP-120

TYPES OF SYSTEMS

ADDRESSABLE GAS DETECTION AND CONTROL (DVP-120M / DVP-120B)

Use sheilded 3-conductor wire with one twisted pair providing a pair for signal (A&B), common (COM) and shield ground (SHD) connections.



- DVP-120M connects to 87 addressable 6 series detectors using the MRS-485 on each of the detectors in the field converting the analog signal to a digital signal
- Cost of installation decreases due to a daisy chain loop, equaling less wire and conduit costs
- The DVP-120M has three 10-amp form C relays along with two 24VDC outputs
- The DVP-120B adds an additional BACnet MSTP output being the major difference from the DVP-120M

ADDRESSABLE WITH ANALOG OUTPUT (DVP-1200)



- DVP-1200 connects up to 192 addressable 6 series detectors using the MRS-485 on each of the detectors in the field converting the analog signal to a digital signal
- Four 10-amp form C relays with the ability to add an additional 4 relay board if needed. Also includes four 24 VDC outputs
- Includes three 4-20mA outputs for VFD control
- Includes 2 Remote Relay outputs for the optional RR-24 (Remote Relay)
- Event Logging found within DVP-1200 including Trouble/Warning/Alarms
- BACnet IP output as well as a USB port for firmware upgrades

COMMON ACCESSORIES









Horn and Strobes







Power Supplies



Calibration Kits



Weatherproof Housing Kit (Detector Sold Seperately)

- Horn/strobe combo with temporal 4 option
- MRS-485 modbus adapter for addressable systems
- Calibration/test kits
- Weatherproof/duct mounting housings
- Power supplies

MAINTENANCE

DEMONSTRATION AND TRAINING

Inspect the components, equipment installation and electrical connections for optimum functionality of the product. Test the alarm setpoints of the gas detection system with calibration and test gases and verify the sequence of operation. Perform demonstrations and train maintenance personnel to adjust, operate, troubleshoot, calibrate and maintain the gas detection and ventilation control systems. Calibration and test kits should be provided with the gas detection system. Calibration and test intervals must comply with the manufacturer's recommendations. If required, prepare a written report to record test procedures, test results, and corrective actions. The report should also cover the requirements for accessories like the acceptability of alarm types, signs and protective equipment.

Any repair or replacement of malfunctioning units should be performed by Macurco.







Celebrating 50 years of gas detection, the Macurco product line offers equipment for residential, commercial and industrial applications. Since 1972 Macurco has been providing detection options for a number of different gases including carbon monoxide (CO), nitrogen dioxide (NO₂), hydrogen (H₂), propane (LP), methane (natural gas), hydrogen sulfide (H₂S), ammonia (NH₂), oxygen (O₂), carbon dioxide (CO₂) and refrigerants. Headquartered in Sioux Falls, South Dakota, Aerionics manufactures Macurco Gas Detection products. Aerionics strives to provide the highest quality detection, safety and security solutions to customers worldwide. Whether you are looking for gas detection for a security system, building automation or HVAC system, for personal safety or for monitoring specific gases in potentially hazardous environments, Macurco has a gas detector to meet your needs.

GAS DETECTION IS ALL WE DO, AND WE DO IT BEST.

Visit **www.macurco.com** for additional product information and training.





www.facebook.com/macurcogasdetection

www.linkedin.com/company/macurco-gas-detection