

I need ice.

That's why I choose Manitowoc.







Manitowoc® Ice has built its reputation on developing the most innovative and reliable ice solutions for the foodservice industry. Solutions you'll find nowhere else. And, with the largest ENERGY STAR portfolios in the industry,* our ice machines are not only dependable they are energy efficient. No one knows ice better than Manitowoc, that's why we have become America's number one selling ice machine.

Recognized as an industry leader, Manitowoc ice machines have been singled out with numerous awards of distinction. For the past 13 consecutive years our ice machines have been voted Best in Class based on a survey conducted by *Foodservice Equipment & Supplies* (FE&S) magazine involving the operator, consultant and dealer communities within the foodservice

industry. When it comes to engineering and design, the Indigo was recognized with a gold level Dealer Design Award from *The News Magazine* whose readers include the refrigeration service contractors. And, for technology and innovation, the Indigo received the restaurant industry's coveted National Restaurant Association (NRA) KI Innovations Award.

We offer one of the largest portfolios of ice machines in the foodservice industry. Flaker, nugget, cuber and gourmet ice machines, from 100 lbs. (45 kg) of ice to 3,000 lbs. (1,361 kg) per day, whatever your ice needs are, we have the solution. With a Manitowoc ice machine, greattasting ice will be waiting for you when you need it the most.

Great tasting ice – where and when you need it.



*Based on ENERGY STAR qualifying models list June 4, 2014.

What's *your* ice type?

Manitowoc offers the largest variety of ice shapes in the widest range of production capacities. When deciding which ice machine to choose, there are two major factors to consider: which ice shape you need and how much ice you require per day. Manitowoc offers Half Dice, Dice, Regular, Tubular, Nugget, Flake, Crushed and Gourmet ice in production capacities ranging from 53 lbs. (24 kg) to 3,300 lbs. (1,497 kg) of ice per day.

With so many choices available, we've made the process easier with our online ice machine calculator. Available 24/7 on the Manitowoc Ice website, the calculator makes it fast and easy to narrow down your ice machine selection.

Go to www.manitowocice.com/icecalc





TABLE OF CONTENTS

Sustainability	4
Ice Types	5
Indigo™ Series	6
NEO™ Series	7
Cube Ice Machines	8-9
Nugget Ice Machines	10
Flake Ice Machines	11
Crushed Ice	12
Gourmet Ice	12
Specialty Markets	13
Ice Storage & Dispensers	14
Ice/Beverage	15
Remote Condensing Options & Accessories	16
Sizing & Usage Guide	
Installation Hints	17
Service	18
Warranty & Certifications	19



Sustainability

At Manitowoc® Ice we strive to be a responsible manufacturer, industry leader, and employer, not only for this generation, but for future generations. All Manitowoc ice machines use environmentally friendly non-CFC refrigerants. We routinely engage our customers, industry partners, employees, strategic suppliers, domestic and international government agencies and associations, and the communities that we serve around the world.



Less Energy. Less Water.

Manitowoc Ice Machines earn the ENERGY STAR®

Commercial ice machines that have earned the ENERGY STAR are on average 15% more energy efficient and 10% more water efficient than other models. Manitowoc Ice leads the way with the highest number of qualifying ice machines that meet and exceed ENERGY STAR guidelines.

Visit www.manitowocice.com/energystar for a complete list of Manitowoc's ENERGY STAR-qualified ice machines.



The EnerLogic™ program helps operators conserve energy and maximize profits. Look for our EnerLogic™ mark and you'll know you're getting the most from every energy dollar spent on Manitowoc foodservice equipment. This program incorporates a combination of third-party standards, including meeting or exceeding California Energy Commission rebate standards, or meeting criteria outlined by the Federal Energy Management Program, including those that:

- Incorporate new energy-saving technology
- Involve renewable energy
- Demonstrate water efficiency and/or
- Feature sustainable design and operations



Manitowoc® Ice has received for the **13th consecutive year**, the designation of "Overall Best in Class" in the Ice Makers category by foodservice equipment dealers and consultants in a survey sponsored by *Foodservice Equipment and Supplies* magazine. The annual survey conducted to gather industry data gives professional recognition to foodservice equipment manufacturers who best satisfy the needs of dealers and consultants in areas of product quality and support.

HALF DICE

DICE

REGULAR

GOURMET









Hard, clear ice cube with unique "rhomboid" shape 3/8" x 1-1/8" x 7/8" (0.95 x 2.86 x 2.22 cm) in dimension, 96 cubes per pound of ice, maximum cooling with nearly 100% ice to water ratio.

Hard, clear ice cube with unique "rhomboid" shape 7/8" x 7/8" x 7/8" (2.22 x 2.22 x 2.22 cm) in dimension, 48 cubes per pound of ice, maximum cooling with nearly 100% ice to water ratio.

Hard, clear ice cube with unique "rhomboid" shape 1-1/8" x 1-1/8" x 7/8" (2.86 x 2.86 x 2.22 cm) in dimension, 32 cubes per pound of ice, maximum cooling with nearly 100% ice to water ratio.

Hard, clear, individual ice cube with unique octagon shape 1-3/8" x 1-3/8" (3.49 x 3.49 cm) in dimension, maximum cooling with nearly 100% ice to water ratio.









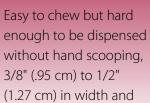
NUGGET

TUBULAR NUGGET

FLAKE

CRUSHED



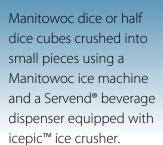




Softer texture with good cooling. Cylindrical shaped nugget with 5/8" (1.59 cm) diameter and average length of 1" (2.54 cm) with 90% ice to water ratio.



Small, soft pieces of ice with a 73% ice to water ratio. Perfect for displaying products and hand scooping into drinks.









INDIG® Intelligent thinking inside the box

Building the perfect ice machine wasn't easy, but inside-the-box thinking is just what you'd expect from America's number one selling brand of ice machine. We've combined intuition and innovation for the perfect modular cube ice machine. We call it Indigo, you'll call it "ice assurance", because you'll never have to worry about ice again.

The award-winning Indigo uses technology to simplify everything about the ice making process.

State-of-the-art diagnostics provide constant and reliable monitoring of refrigeration systems. In turn, that information is used to improve energy management, set proper ice production levels, streamline cleaning processes, ease food safety concerns, maintain ice quality, and quickly display up-to-date service information.



intelligence

Preventative warnings

Collect/record service data

Displays operational status

14 customizable languages

Downloadable service data

Safe mode



cleanability

LuminIce™ Tool-free foodzone

Front-facing foodzone
AlphaSan®

iAuCS™ Ice Clarity



energy efficiency

#1 in ENERGY STAR® qualifiers

Acoustical ice probe

Energy/water usage monitoring

Programmable ice production

Harvest air assist

















EasyRead™ Display





It's a new standard, a new class, a new approach and a new way for you to think about ice. By providing new levels in performance, intelligence and convenience, NEO offers an all-in-one solution to your undercounter ice cube needs. Perfect for restaurants, bars, cafés, coffee shops, stadium boxes, offices, medical uses, delis, churches — NEO is designed to deliver ice wherever you need it.





Universally recognizable display icons:



The **Power Indicator** illuminates so an operator can easily see that the machine is operating and in ice making mode.



The **Delay** is a key feature that allows an operator to set a 4, 12 or 24 hour delay in ice production.



The **Clean** button light indicates the machine is going through a clean cycle.



The **Full Bin** indicator illuminates when harvested ice reaches the top of the bin.



The **Service** wrench icon illuminates in red and blinks to provide advance notice of a potential problem.

LuminIce™ Growth Inhibitor

Available on both Indigo and NEO series ice machines, the optional LuminIce™ Growth Inhibitor creates "active air" by recirculating the air inside the ice machine foodzone components to inhibit the growth of yeast, bacteria, and other common micro-organisms.



The LuminIce space-saving design fits inside the ice machine so existing exterior clearances are not impacted. In addition, power for the unit is supplied through the ice machine's internal electrical supply so outlet space is conserved.

With LuminIce



Without LuminIce



The LuminIce device runs quietly 24 hours a day keeping your ice machine cleaner and helping to relieve the stress and pain of frequent cleanings due to challenging foodservice environments where yeast, flour, and other contaminants create an environment favorable to growth. Reduced cleanings ultimately saves labor time, cost, and machine downtime during the cleaning process.

Cube

Ice machines available in 22" (55.9 cm), 30" (76.2 cm) & large capacity modular and undercounter.







Manitowoc cube ice machines are available in modular and undercounter models with ice production levels from 60 lbs (27 kg) to 3,300 lbs (1,497 kg) per day. Undercounter ice machines fit underneath counters and contain both an ice maker and a storage bin. Modulars are ice makers which are paired with a separate bin or dispenser for ice storage. Maximum cooling with nearly 100% ice to water ratio, cube ice machines are perfect for maximum cooling, slow melt, and quick production.

Compact QM and NEO™ ice machines are ideal for smaller-volume ice production, limited-use needs, or as back-ups for larger machines.

- Designed to fit beneath counters or in restricted floor space.
- Ideal for coffee shops, stadium boxes, office break areas.
- Front air intake and exhaust.
- Easy Installation just water, drain and power to install.
- Featuring Manitowoc's proven, proprietary vertical evaporator technology.
- Exclusive Patented Cleaning Technology cleans or sanitizes in under 24 minutes.



UNDERCOUNTER			MODULAR			
19.69" (50 CM) WIDE	26" (66 CM) WIDE	30" (76.2 CM) WIDE	22" (55.9 CM) WIDE	30" (76.2 CM) WIDE		'IDE
QM-30 QM-45	U-140 U-190 U-240	U-310	i-322 i-522		i-906 i-1106	i-686C i-976C i-1176C i-1470C i-1870C i-2170C

115V/60Hz, 230V/60Hz and 230V/50Hz versions available. Half Dice and Regular Cubes are not available on QM products.

The 22" (55.9 cm) wide modular cube ice machines save on valuable floor space.

- Indigo™ Series technology including Intelligent Diagnostics and EasyRead display.
- Ice production up to 485 lbs. (220 kgs).
- Match to the 22" (55.9 cm) wide ice storage bin, floor-standing ice dispenser or adapt to numerous countertop ice/beverage dispenser models.

The 30" (76.2 cm) wide modular ice machine is our most popular size for mounting on storage bins, countertop dispensers or floor-standing dispensers.

- Indigo Series technology including Intelligent Diagnostics and EasyRead display.
- Medium to high production ice needs in a minimal amount of floor space.
- Ideal for restaurants, hotels, motels, and a wide variety of commercial applications.
- Available with air, water, or remote air-cooled condensing system.
- Modular ice storage bins allow customers to select the ice capacity bin best suited to their application.

Need even more ice? Manitowoc offers the 48" (121.9 cm) large capacity modular cube ice machine.

- Perfect for fast-food outlets, full-service restaurants, institutional kitchens, cafeterias, and other foodservice operations requiring continuous, large-volume ice production.
- Available with air, water or remote air-cooled condensing system.
- Choose companion 48" (121.9 cm) wide B-970 ice storage bin or adapt to larger capacity F-1650 storage bin.



4:	APACITY B" M) WIDE	ICE/BEVERAGE
i-1400 i-1800	S-3300	iB-696C iB-890C iB-1090C

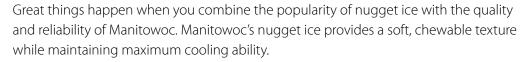
THE ULTIMATE IN ICE PRODUCTION

Manitowoc's S-3300 ice machine, nicknamed **Quadzilla**, is capable of producing over **1.5 tons** (1.3 metric tons) of ice per day.

Nugget

Ice machines available in countertop and modular.







Manitowoc offers tubular nugget ice in RN Series modular ice machines with up to 1,200 lbs. (544 kg) of daily ice production. With longer pieces and 90% ice quality, tubular nugget is ideal for dispensing applications reducing the potential for congealing ice and minimizing drink dilution. High capacity dispensing make these ideal for convenience stores and restaurant settings.

Manitowoc offers its bite-sized nugget ice in the RNS Series ice machines with up to 306 lbs. (139 kg) of daily ice production. Small nuggets of ice make these ice machines perfect for dispensing, carbonated beverages, smoothies, and healthcare applications.





Easy to Chewz

Manitowoc's nugget ice offers the ideal chewable ice to water ratio of 90% which allows for a chewable texture with good cooling.













	UNDERCOUNTER	MODULAR			
COUNTERTOP	20" & 29"	22"	30"	22"	BEVERAGE
DISPENSER	(50.8 & 73.66 CM) WIDE	(55.9 CM) WIDE	(76.2 CM) WIDE	(55.9 CM) WIDE	DISPENSER
RNS-12	RNS-0244	RNS-0308	RN-1000	RN-1078C	RN-1000 on Servend
RNS-20	RNS-0385	RN-0400	RN-1400	RN-1278C	SV250 Dispenser

Ice machines available in undercounter and modular.

Flake

When it comes to food preservation, a cool presentation can lead to cold, hard profits. Not only does your product need to look good and stay fresh, the ice needs to look good too. Manitowoc flake ice machines offer quick cooling, moldable flakes. All day, every day. Small, soft pieces of ice gently form around objects and hold in place without tipping or spilling. Perfect for food and beverage presentation, hand scooping into drinks or cold therapy. Manitowoc offers flake ice in undercounters, modulars, remotes and racks models with daily ice production ranging from 150 (68 kg) to 2,400 lbs. (1,179 kg).



Perfect Presentation

Manitowoc's flake ice offers the ideal ice to water ratio of 73% allowing the ice to form around objects without bruising or damage.















UNDERCOUNTER		MODULAR		LARGE CAPACITY		
20" (50.8 CM) WIDE	29″ (73.66 CM) WIDE	22" (55.9 CM) WIDE	30" (76.2 CM) WIDE	37" (93.98 CM) WIDE	30" (76.2 CM) WIDE	
RF-0244A RF-0266A	RF-0385A RF-0399A RF-0644A	RFS-0300 RFS-0650 RFS-1278C RFS-1279R	RFS-1200	RF-2300	RFS-2378C RFS-2379R	

Gourmet

Ice available in the compact SM-50 and Sotto™ ice machines.



Perfect Premium Beverage Companion with its crystal-like appearance, the unique, eight-sided gourmet cube keeps drinks colder for longer periods of time.

The **SM-50** is a compact, small capacity ice machine designed for use in undercounter settings next to traditional cabinetry. It is the ideal ice machine for the boardroom, conference rooms, or kitchen lunch areas designed for installation into a standard 15" cabinet opening or free standing. Features include a multi-function control panel with unique "delay-start mode," lighted and over-sized bin opening, and a built-in innovative water filtration system.

SOTTO

The clear and simple choice

The name **Sotto** comes from the Italian expression *Sotto Voce* which means quiet emphasis. Sotto's unique plug and play design combined with its industry leading performance ensures that Sotto will quietly do its job—making quality, clean and clear ice—allowing you to put greater focus and emphasis on the part of your business that is most important—*your customer*. Sotto is the perfect solution for venues where just a few large cubes in the glass is preferred with a production range of 18 kg to 85 kg per 24 hours.

Sotto models not available in U.S. or Canada





	SOTTO SERIES			
14.75 " (37.5 CM) WIDE	13.58" (34.5 CM) WIDE	17.72" (45.0 CM) WIDE	21.65" (55.0 CM) WIDE	27.56" (70.0 CM) WIDE
SM-50	UG-18	UG-20 UG-30	UG-40 UG-50	UG-65 UG-80

Crushed

Ice available in combination with Servend® icepic™ beverage dispensers.



with icepic[™] ice crusher. Provides a selection of crushed or cubed ice from a single ice maker/

Manitowoc dice or half dice cubes crushed into small pieces using a Manitowoc ice machine and a Servend® beverage dispenser equipped



ice-beverage dispenser combination. Maximum cooling with nearly 100% ice to water ratio.

i-322 ice machine on Servend® MDH-302 beverage dispenser

Gourmet Spray*

These machines are offered in a variety of cube sizes and



production

capacities. Perfect for cafés, bars and restaurants in countries where demand for ice in beverages is reduced.

Scale*

Scale ice is extremely hard and cold industrial flake ice with sizes ranging from 1.5 mm



to 3 mm in thickness. Scale ice is perfect for industrial applications, food processing and display applications.



At Manitowoc® Ice we strive to offer innovative product designs that help our customers operate in both a more environmentally friendly and more profitable manner. R290 is a refrigerant grade propane*, which is naturally occurring with no ozone depletion potential and extremely low global warming potential. Manitowoc currently offers R290 coolant on select 50 Hz ice machines including QP-210, QP-270, IP-320 and IP-500.

*only for sale in certain international markets

Specialty Markets

Correctional

Correctional models are available for Series 300 through 1800 in both air and water-cooled models. Correctional models have no removable plastic on the outside of the machine, stainless steel top, back and front panels, and tamper-proof screws for both front panel and back cover which require a special tool for removal.

Marine

Niche markets require engineering modifications of standard models to satisfy special customer needs. These products include marine model ice cube machines and companion ice storage bins available in Series 600, 850, 1000, 1400, and 1800 (watercooled models). Marine models have a stainless steel exterior, internal frame and bulkhead to address corrosion concerns.

Ice Storage Bins and Dispensers

Find the perfect ice machine pairing with Manitowoc's wide variety of ice storage bins and dispensers.





SPA and SFA Series Ice Dispensers

Available in 22" (55.9 cm) and 30" (76.2 cm) widths.

Featuring high-volume dispensing with patented "push-for-ice" rocking chute dispense mechanism and paddle wheel technology.



Modular Ice Machines

Available in 22" (55.9 cm), 30" (76.2 cm) and 48" (121.9 cm) widths.



Ice Storage Bin and Cart System

Includes two 240 lb. (109 kg) capacity carts with lids.



B-Style Ice Storage Bins

Available in 22" (55.9 cm) and 30" (76.2 cm) widths.

Featuring one-piece corrosion-free composite-resin base, impact-resistant polyethylene bin liner, soft durameter trim that helps silence bin closing, internal scoop holder and protectant bumper guards.



F-Style Large Capacity Ice Storage Bins

Available in 30" (76.2 cm), 48" (121.9 cm) and 60" (152.4 cm) widths.

Equipped with ice gate for increased employee safety, easier ice removal, and reduced spillage. The 30" (76.2 cm) model is one of the smallest footprint large capacity storage bins available.

Ice/Beverage Series

An Ice Machine Designed Specifically for Beverage Dispensers

With a narrow depth of only 14" (35.56 cm) deep versus standard models that are 23" (58.42 cm) deep, the Manitowoc Ice/Beverage Series provides the operator with easy access to the inside of the dispenser for cleaning, sanitizing, and maintenance. This unique capability is made possible by Manitowoc's patented CVD technology which results in an extremely compact design and allows the machine to operate with virtually no noise or heat exhaust. It also provides a large open front access area that permits convenient manual loading of ice in the ice dispenser should the need arise. The Ice/Beverage unit will not obstruct sight lines and can be installed or retrofitted to virtually any commercial beverage dispenser.

This compact Ice/Beverage Series ice machine is available in high volume ice production capacities to satisfy nearly every beverage dispenser application at quick service restaurants, convenience stores, recreational or educational foodservice operations.

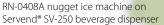


Ice/Beverage Nugget Dispensing











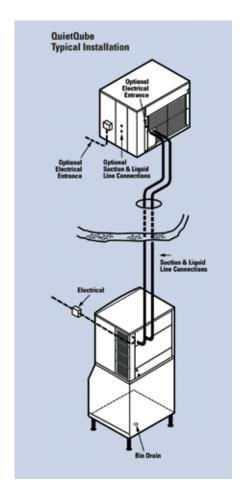
Remote Condensing Options

QuietQube®

The Quietest Ice Machine Ever Made

Up to 75% quieter than a self-contained or standard remote ice machine.

Manitowoc QuietQube ice machines use an exclusive technology that puts the compressor and condenser fan motor on the roof. Our patented CVD technology® uses cool vapor rather than hot gas to harvest ice. It not only makes QuietQube ice machines the quietest ever; it makes them more reliable, more efficient, and provides high levels of ice production too. Available in cube, flake and nugget models.





Vertical Discharge Remote Condensers

Remote air-cooled condenser systems improve efficiency, increase ice production, and conserve energy. Remote systems for Series 500, 600, 850, 1000, 1400 and 1800 ice machines consist of ice maker, bin, remote condenser, and interconnecting refrigerant lines. (Each ordered separately.)

Options & Accessories



lce Bagger

Ideal for all ice bagging retailers. Convenient, time-saving,

no-mess operation. Sits on bin door frame. Bracket adapts to left or right side location. Only 28.75" (73 cm) high, 10.25" (26 cm) wide, and 13" (33 cm) deep.



Arctic Pure® Water Filter with Quick Disconnect Design

Conditions incoming water, reduces machine cleaning frequency and service costs,

maximizes equipment performance, and improves ice quality. Features include replaceable filters and compact size. All systems carry a 3-year parts-and-labor warranty (excluding filter cartridge).



Automatic Cleaning System (AuCS®)

eliminates routine maintenance. AuCS counts

the number of ice-making cycles and, at a frequency you select, initiates a cleaning or sanitizing cycle... AUTOMATICALLY. Choose from 2-, 4-, or 12-week settings. Available for most models.

Sizing

In any business, ice needs are rarely uniform. For example, more ice is needed in summer than in winter and on weekends than on weekdays. Size your Manitowoc ice machine and storage bin to meet your peak needs.



Avoid sizing a new ice machine solely on the performance of your present equipment. The age and mechanical condition of your present ice machine may mislead you in determining the production capacity you need. Remember, surrounding air and incoming water temperatures affect the quantity of ice a machine produces.

Determine what these temperatures will be during times of peak usage, then verify your selection from the machine's production chart. The Ice Usage Guide will help you calculate your production requirements based on your peak needs. After calculating how much ice you expect to need, add 20% to accommodate future business growth. Taking the time to correctly size ice making equipment assures ample ice supply during peak periods.

Ice Usage Guide

Foodservice	Approximate Ice Cube Needs Per Day
Restaurant	1-1/2 lbs .68 kgs per person
Cocktail	3 lbs 1.4 kgs per person/seat
Water Glass	4 oz 118 ml per 10 oz 296 ml glass
Salad Bar	30 lbs 13.6 kgs per cubic foot
Fast Food	5 oz 148 ml per 7-10 oz 207-296 ml drink
	8 oz 237 ml per 12-16 oz 355-473 ml drink
	12 oz 355 ml per 18-24 oz 532-710 ml drink

Lodging

Guest Ice	5 lbs 2./ kgs per room
Restaurant	1-1/2 lbs .68 kgs per person/seat
Cocktail	3 lbs 1.4 kgs per person/seat
Catering	1 lb .45 kgs per person

Convenience Store

Beverage6 oz 177 ml per 12 oz 355 ml drink				
	10 oz 296 ml per 20 oz 591 ml drink			
	16 oz 473 ml per 32 oz 946 ml drink			
Cold Plate	50% more ice per day			
Packaged IceIbs per bag x bags sold per day				

Healthcare

Cafeteria	1 lb .45	kgs per	person
Patient Ice	SN12: L	Jp to 20	beds

Beverage Service

Drinks40% ice per drink x number of drinks served on peak day



For proper sizing assistance, scan this barcode for instant access to our online ice machine calculator or visit our website at www.manitowocice.com/icecalc

Installation Hints

Dimensions

Be sure components will fit through doorways, down halls, and into the installation space. Once installed, most ice machines must have at least 5" (12.7 cm) to 8" (20.3 cm) of clearance above, behind and on both sides.

Location

Locate the ice machine in an area where the ambient air temperature stays between 35°F (1.67°C) and 110°F (43.33°C).

Connections

Electrical and water connections must be within 6' (183 cm) of the ice machine. Connections must meet local, state, and national codes.

Plumbing Requirements

- Ice machine must be connected to cold water supply.
- Water temperature: minimum 33°F (.56°C), maximum 90°F (32.22°C).
- Ice making water pressure: minimum 20 psi, maximum 80 psi.
- Condenser water pressure (water-cooled models): minimum 20 psi, maximum 150 psi.
- Use separate drain lines for ice machine and storage bin.
- Ice machine drain tubing: 1/2" (1.27 cm) minimum I.D.
- Bin drain tubing 3/4" (1.9 cm) minimum I.D.
- Ice-making water drain and bin drain must be vented to the atmosphere. Do not vent condenser drain on watercooled models.

You've purchased the best ice machine available - keep it that way.

Manitowoc KitchenCare helps service, maintain and protect your foodservice equipment and facility, throughout the lifecycle of your business. KitchenCare gives you a wide variety of options in caring for your equipment, your kitchen and even your entire facility, whether you own one restaurant or operate many. You'll feel a level of comfort you've rarely felt in a business relationship. Whether you're around the world or just around the corner our first responders are at the ready. Giving you peace of mind it will be right the first time.

A well performing kitchen doesn't just happen, it takes planning, maintenance and expert know-how. Manitowoc KitchenCare is all those things and more.

Every new piece of Manitowoc Foodservice equipment comes with KitchenCare and you choose the level of service that meets your operational needs from one restaurant to multiple units.



StarCare – Our network of Factory Authorized Servicers are factory trained and performance audited., with locations in over 130 countries to meet your warranty and lifetime service, installation, start up and planned maintenance needs. With genuine OEM parts certified for heavy-duty use, they keep your equipment running in the most demanding kitchens.

- Warranty and life time service
- Certified OEM parts
- Global parts inventory
- Performance audited

ExtraCare – Fringe benefits at your fingertips, ExtraCare offers all the little conveniences that someone who understands and cares about your operation provides.

- CareCode
- 24/7 Support
- Online/Mobile Product Information



LifeCare – The ultimate level of worry free protection and support for multi-unit operators. We work together to determine the right level of service for your units, then customize a program to manage your operation. Then you sit back and let us do the work.

- Install and Equipment Orientation
- Planned Maintenance
- KitchenConnect[™] Full facility monitoring and diagnostics
- MenuConnect
 – Automatically upload recipes and cooking procedures



Manitowoc provides a comprehensive parts-andlabor warranty to repair or replace any defective part or assembly under normal use and care, For complete details, please refer to the individual warranty statements that accompany our products.

COMMERCIAL WARRANTY

Cube Ice Machine

- 5-year parts-and-labor coverage on Indigo, S, NEO, QQ and IB-model ice
- 5-year parts and 3-year labor coverage on Indigo, S, NEO, QQ and IB-model ice machine compressor.
- 3-year parts-and-labor coverage on all dispensers, storage bins, and Indigo, S, NEO, QQ and IB-model ice cube machines.
- 2-year parts, 1-year labor coverage on Sotto model ice machines.

QM Series Ice Machine

• 3-year parts-and-labor coverage on all

SM Series Ice Machine

• 3-year parts-and-labor coverage on all

RF/RFS/RN/RNS Ice Machines

- 3-year parts.
- 2-year labor.
- Compressor parts for 5 years and labor for 2 years.

RNS Countertop Series Ice Machine

- 2-year parts-and-labor coverage on all
- Compressor parts for 5 years and labor for 2 years.

RESIDENTIAL WARRANTY

All Ice Machines

1-year parts-and-labor

Quality Assurance

Before crating and shipment, every Manitowoc ice cube machine is operated for a minimum of two ice-making cycles. During this testing, inspectors record the serial number, air and water temperatures, humidity, freeze times, and harvest times as part of their final inspection. Ongoing reviews of this test data assure that Manitowoc ice machines consistently meet the highest standards of quality.

ISO 9001:2008 **Quality System Certified**

Quality is the #1 consideration at Manitowoc. Our companywide commitment to quality



makes us especially proud of our certification to ISO 9001:2008 quality standards and our position as North America's first ISO-certified manufacturer of ice machines

Listings

















2110 SOUTH 26TH ST., PO BOX 1720, MANITOWOC, WI 54221 • 920-682-0161 • FAX 920-683-7589

For information on our complete line of products, price and availability, contact your local Manitowoc representative or visit us online at

www.manitowocice.com

Manitowoc Deutschland GmbH Auf der Weih 11 35745 Herborn Germany Tel: 0 27 72 - 5805 0 Fax: 0 27 72 - 5805 70 E-mail: info@manitowoc-de.com www.manitowoc-de.com Manitowoc Foodservice Iberia, S.A.U. C/Textil, 6 Pol. Ind. La Ferreria 08110 Montcada i Reixac Barcelona Barcelona Spain Tel: (+34) 902 20 10 69 Fax: (+34) 93 348 15 09 E-mail: info@manitowocfsi.es www.manitowocfs.es Manitowoc EMEA www.manitowocice.com/emea

Manitowoc China www.manitowoc.com.cn

Manitowoc Latin America www.manitowoclatam.com















FINANCE

Manitowoc Foodservice offers low-rate, fast approval financing on all our leading brands through Manitowoc Finance. Preserve capital, simplify budgeting and get the equipment you need, today.



SERVICE

Manitowoc KitchenCare helps protect and maintain your foodservice equipment, ensuring that it performs like it should throughout its lifecycle. KitchenCare features multiple levels of care, including advantages that make it the best in the industry—expert service, easy-access assistance, and parts that are at the ready when your equipment needs a quick fix.

OUR BEST-IN-CLASS BRANDS INCLUDE:

Cleveland, Convotherm, Dean, Delfield, Frymaster, Garland, Kolpak, Koolaire, Kysor Panel Systems, Lincoln, Manitowoc Beverage Systems, Manitowoc Ice, Merco, Merrychef, Multiplex, RDI Systems, Servend, U.S. Range and Welbilt

To learn how Manitowoc Foodservice and its leading brands can equip you, visit our global website at www.manitowocfoodservice.com then find the regional or local resources available to you.

