

PART CONVERSION FORM PCF NO. 643

PCF Part Number :	62-22669-92	Origination Date:	11/06/91
Description:	Hot Surface Ignitor Kit	Revision:	-03
Set-up By :	L. Stec	Revision Date:	10/08/03
		Revised by:	L.Stec

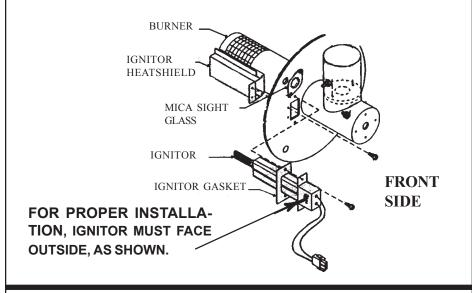
LINE	PART NUMBER	QTY.	DESCRIPTION	NOTES		
ITEM						
	62-22669-02	1	Hot Surface Ignitor	Norton Vendor No. 201		
	AS-63672-01	1	Heatshield	Stainless Steel 18 Ga.		
3	68-22825-01	1	Hot Surface Ign. Gasket	Manning Glass 1200 material		
4	63-22429-01	2	Screws	8-18 x 1/2" Stainless Steel		
	92-26177-214-01	1	Instructions			
6						
7						
8				Rev03 Revised Instructions from 214 to		
9				92-26177-214-01. Do not use 214 anymore.		
10						
11						
12						
13						
14						
15						
16						
17						
18						
19						
Deviation Notes				Deviation Approval:		
INOTRUCTIONS						

INSTRUCTIONS:

PROSTOCK PARTS DEPARTMENT ITEM

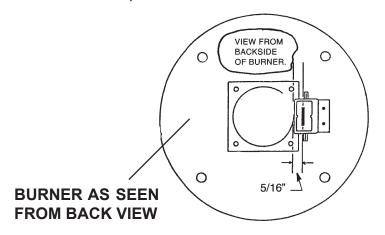
Description :	Part No.	Rev.
	Sheet 1 of 1	
Hot Surface Ignitor Kit	62-22669-92	-03

PR©TECH



ASSURANCE OF PROPER INSTALLATION:

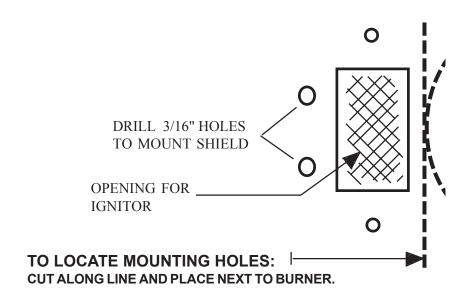
GAP BETWEEN IGNITOR TIP & BURNER SURFACE SHOULD BE 5/16", AS SHOWN IN DIAGRAM. (IF GAP DOES NOT MEASURE 5/16", BEND IGNITOR MOUNTING FLANGE TO ADJUST TO 5/16".)



<u>Caution:</u> Read all instructions completely before starting the process. For further information contact your local distributor or service representative.

HEAT SHIELDS ARE REQUIRED AROUND IGNITORS ON ALL GAS DRUM FURNACES.

IF HEAT SHIELD IS NOT PRESENT, USE THE TEMPLATE BELOW TO LOCATE THE 3/16" MOUNTING HOLES.



FOR TIPS ON INSTALLING & ADJUSTING IGNITOR, SEE DIAGRAMS ON FRONT PAGE.